

Transformer, 1:4 Transmission Line Transformer 5 to 1200 MHz

Rev. V1

Features

- 1:4 Impedance ratio
- Surface mount
- Available on tape and reel
- 260°C reflow compatible
- RoHS* compliant and lead free
- **Excellent temperature stability**
- Excellent amplitude and phase balance
- Can be used in both 50Ω and 75Ω systems

Description

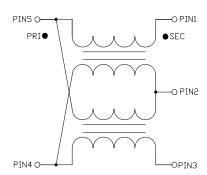
M/ACom Technology Solutions MABA-010268-CT4160 is a 1:4 RF transmission line transformer in a low cost, surface mount package. Ideally suited for broadband CATV applications.



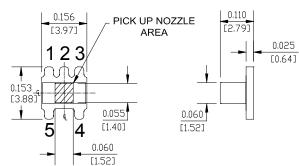
Pin Configuration

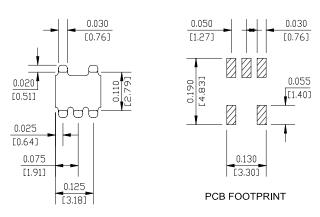
Pin no.	Function		
1	Secondary Dot		
2	Secondary Centre Tap		
3	Secondary		
4	Primary		
5	Primary Dot		

Schematic



Component dimensions





Dimensions in inches [mm] Tolerance: .xx ± .02, .xxx ± .010, unless otherwise stated

ADVANCED: Data Sheets contain information regarding a product M/A-COM Technology Solutions is considering for development. Performance is based on target specifications, simulated results, and/or prototype measurements. Commitment to develop is not guaranteed. PRELIMINARY: Data Sheets contain information regarding a product M/A-COM Technology Solutions has under development. Performance is based on engineering tests. Specifications are typical. Mechanical outline has been fixed. Engineering samples and/or test data may be available. Commitment to produce in volume is not guaranteed.

- North America Tel: 800.366.2266 Europe Tel: +353.21.244.6400
- India Tel: +91.80.43537383
- China Tel: +86.21.2407.1588

Visit www.macomtech.com for additional data sheets and product information.

^{*} Restrictions on Hazardous Substances, European Union Directive 2002/95/EC.

MABA-010268-CT4160



Transformer, 1:4 Transmission Line Transformer 5 to 1200 MHz

Rev. V1

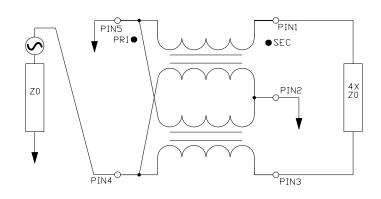
Electrical Specifications: $T_A = 25$ °C, 0dBm, $Z_0 = 50\Omega$, $P_{in} = 0$ dBm

Parameter	Frequency	Units	Min	Тур	Max
Insertion Loss 1 (Pin 4 to Pin 1)	5 - 50MHz 50 - 879MHz 879 - 1200MHz	dB dB dB	- - -	0.5 0.7 1.2	0.7 1.5 2.0
Insertion Loss 2 (Pin 4 to Pin 3)	5 - 50MHz 50 - 879MHz 879 - 1200MHz	dB dB dB	- - -	0.5 0.6 0.8	0.7 1.2 1.6
Amplitude Balance (Nominal 0dB)	5 - 500MHz 500 - 1200MHz	dB dB	-	0.05 0.23	±0.6 ±2.1
Phase Balance (Nominal 180°)	5 - 500MHz 500 - 1000MHz 1000 - 1200MHz	0 0 0	- - -	1.4 2.8 0.2	±6 ±8 ±22
Input Return Loss (Pin4)	5 - 50 MHz 50 - 500 MHz 500 - 1200 MHz	dB dB dB	20 15 11	25 23 16	- - -

Recommended Maximum Ratings

Parameter	Value
Input power	At least +28dBm (631mW)
DC current (tested at 5V)	At least 600mA
Operating Temperature	-40°C to +85°C
Storage Temperature	-55°C to +100°C

Application Circuit



• India Tel: +91.80.43537383

• China Tel: +86.21.2407.1588

MABA-010268-CT4160

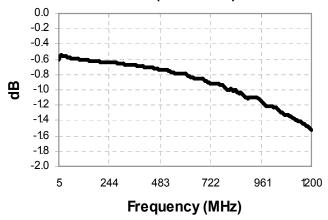


Transformer, 1:4 Transmission Line Transformer 5 to 1200 MHz

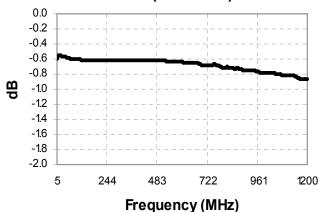
Rev. V1

Typical Performance Curves: $T_A = 25^{\circ}C$, 0dBm, $Z_0 = 50\Omega$, $P_{in} = 0$ dBm

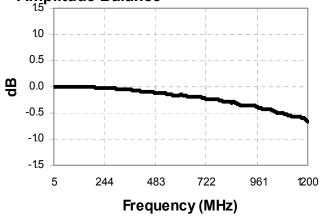
Insertion Loss 1: (Pin 4 to 1)



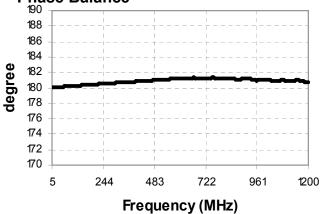
Insertion Loss 2: (Pin 4 to 3)



Amplitude Balance

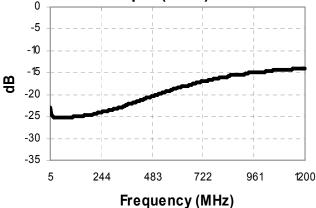


Phase Balance



Return Loss: Input (Pin 4)

3



• North America Tel: 800.366.2266 • Europe Tel: +353.21.244.6400

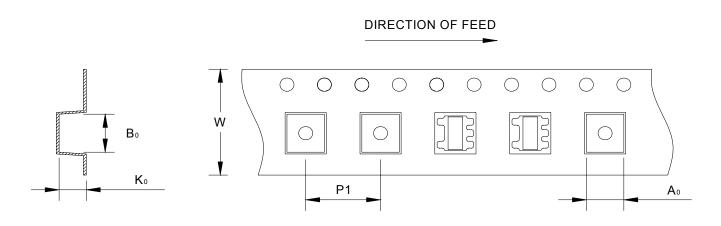
MABA-010268-CT4160



Transformer, 1:4 Transmission Line Transformer 5 to 1200 MHz

Rev. V1

Tape & Reel Information



Item	Dimension		
Ao	4.00mm +/- 0.1mm		
Во	4.30mm +/- 0.1mm		
Ko	2.90mm +/- 0.1mm		
W	12.0mm +/- 0.3mm		
P1	8.00mm +/- 0.1mm		

Ordering Information

Part number	Description
MABA-010268-CT4160	2000 piece reel

PRELIMINARY: Data Sheets contain information regarding a product M/A-COM Technology Solutions has under development. Performance is based on engineering tests. Specifications are typical. Mechanical outline has been fixed. Engineering samples and/or test data may be available. Commitment to produce in volume is not guaranteed.

• North America Tel: 800.366.2266 • Europe Tel: +353.21.244.6400 • India Tel: +91.80.43537383 • China Tel: +86.21.2407.1588 Visit www.macomtech.com for additional data sheets and product information.